

THE ECONOMY AT A GLANCE

ECONOMIC HIGHLIGHTS

July 18, 2022 Vol. 89, No. 101

LOWERING GDP ESTIMATES

Recent data suggests that key parts of U.S. GDP are still expanding, despite the impact of inflation, the pandemic, and geopolitical developments. But growth is not consistent across all segments of the economy. Based on our review of the latest economic fundamentals, our forecast for GDP growth in 2022 is now 1.4%, down from 2.2%. Our preliminary forecast for 2023 is now 1.9%, down from 2.5%, as we think some of the quirks from 1Q will smooth out over time. Our forecasts do not call for a recession, despite the negative reading in 1Q22. But they do call for below-trend GDP growth, largely due to the impact of higher interest rates. The domestic employment environment is nearing full strength, although consumer confidence trends are mixed. Auto sales have recovered from pandemic lows, but are uneven. The U.S. housing market has been a positive contributor to the economic recovery from the pandemic, but high prices are cooling the market. Businesses are expanding, but growth is slowing. Exports are under pressure from geopolitical tensions in Europe and the rising dollar. But import growth will not proceed at the recent high-teens pace. And government spending trends should smooth out. Rolling all the data up, our GDP growth forecast in 2022 is now 1.4%. The Federal Reserve projects GDP growth of 1.7% in 2022, while the IMF is calling for 3.7% growth. The Philadelphia Federal Reserve's Survey of Professional Forecasters calls for growth of 2.5% in 2022. A recent 2Q22 GDPNow forecast from the Federal Reserve Bank of Atlanta was negative 1.2%.

GDP ESTIMATES

Argus 2022E
Image: Constrained on the second on

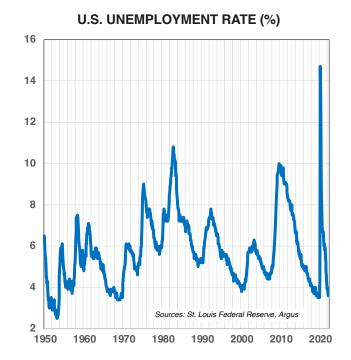
Thomas Fisher, SVP / Chief Investment Officer	(805) 560-3429 · tfisher@montecito.bank
Drew Brahos, SVP / Sr. Portfolio Manager	(805) 979-4473 · dbrahos@montecito.bank
Scott Estby, SVP / Sr. Portfolio Manager	
Lisa Harwood, SVP / Sr. Portfolio Manager	
Albert Chu, VP / Sr. Portfolio Manager	
Rick Weber, VP / Portfolio Manager	
Luca Romani, Portfolio Manager	

372,000 NEW JOBS IN JUNE

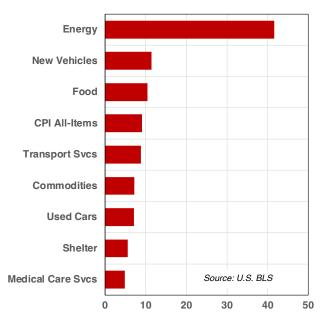
The U.S. economy generated 372,000 new jobs in June, ahead of consensus expectations in the 250,000 range. The unemployment rate held steady at 3.6%, and the number of unemployed persons was 5.9 million, down from 6.0 million a month earlier. Average hourly earnings increased \$0.10 from May. Hourly earnings were also up 5.1% from the prior year, moderating from 5.2% growth in May and 5.5% in April. Revisions to the totals from April and May reduced nonfarm payrolls by 74,000 jobs. In June, jobs gains occurred in leisure and hospitality, professional and business services, healthcare, and transportation and warehousing. Given still solid employment, we expect the consumer segment of the economy to remain on a growth track, despite the impact of Fed rate hikes, the war in Ukraine, and higher prices at the pump.



The latest Consumer Price Index report again showed broadbased inflation pressures in the U.S. The Bureau of Labor Statistics reported a 9.1% increase in overall inflation (yearover-year) in June, up from 8.6% in May. The increase was driven by energy prices that were 42% higher, new car prices that were 11% higher, food prices that were 10% higher, and transportation prices that jumped 9%. The only category that has not spiked higher this year has been Medical Care Commodities and Services, where prices are increasing at a still rapid but more normal 4.8% rate. Outside of Energy, rates of change moderated last month for a handful of categories. Indeed, the core all-items less food and energy index rose at a 5.9% pace, down from 6.0% a month earlier. Crude oil prices have fallen 20% from early-year highs and should decline further in the weeks and months ahead. Even so, the Fed meets later this month and still has substantial work ahead as it tries to bring core inflation down to its target rate of 2.0%. We look for another 75-basis-point rate hike by the central bank in July, and further hikes at future meetings.



INFLATION FACTORS (% CHANGE Y/Y)

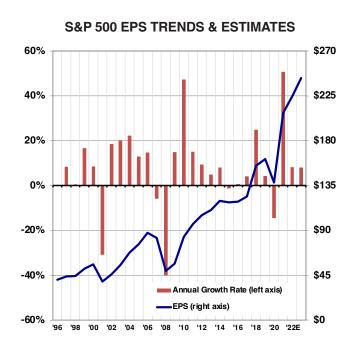


EARNINGS SEASON GETS UNDERWAY

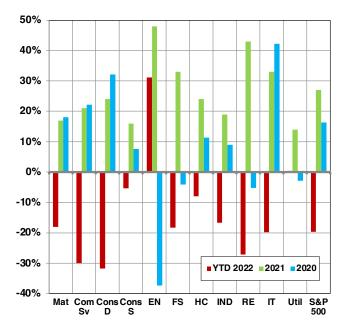
According to Refinitiv, the consensus has 2Q earnings for S&P 500 companies growing 5.6% year-over-year, although the Energy sector is providing a huge boost. Absent Energy, the consensus falls to negative 2.4%. Percentage changes at the sector level range from negative 20% for Financials to a more-than-200% rise for Energy. Some companies have started to lower analyst expectations, with names in the retail and semiconductor space prominent among them. Important on earnings conference calls will be commentary on how companies are navigating lingering supply-chain issues, handling high inflation, and possibly hiring or laying off employees. Based on our multi-input model, which includes analysis of both sectors and quarters, we are maintaining our estimate of S&P 500 earnings from continuing operations for 2022 at \$224. This is the first time in at least six quarters that we have not raised our EPS expectations. Our 2022 EPS model assumes 9% growth from our 2021 estimate, in line with earlier expectations. Our preliminary 2023 estimate calls for another 9% gain, to \$243.

SECTOR LEADERS & LAGGARDS IN 2Q22

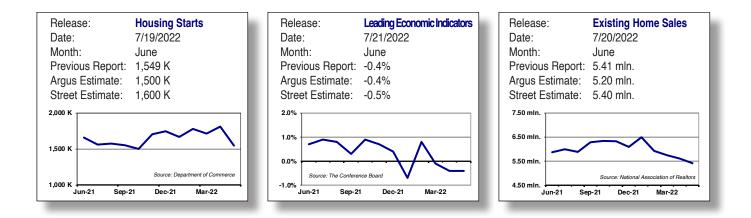
The most notable stock market trend in June was in the formerly can-do-no-wrong Energy group. As of the end of May, the sector was up over 60% year-to-date. As of the end of June, that gain had been cut to 32%. Gasoline demand remains strong, helped by the summer driving season, and prices remain high despite a pullback over the last several weeks. So why the selloff? The answer is that recession has replaced inflation as the most feared event on Wall Street. If the economy turns south, current robust demand for gasoline might, pardon the pun, tank. No surprise that the second-worst sector in June was also in the commodities space. Materials stocks are now down 15% year-to-date, in line with the broad market decline after being down just 3% as of the end of May. Utilities, the only other sector to be positive at the end of May, also fell more than the market in June, signaling that investors can run in this market but cannot hide. In the small consolation department, traditional growth sectors -- meaning Consumer Discretionary, Technology, and Communication Services -- did slightly better than the market in June. Still, the growth complex is at the bottom of the sector rankings in 2022 after being in the lead for most of the past decade.



SECTOR PERFORMANCE (CHANGE PER PERIOD)



ECONOMIC TRADING CALENDAR



Previous Week's Releases and Next Week's Releases on next page.

ECONOMIC TRADING CALENDAR

Previous Week's Releases

			Previous	Argus	Street	
Date	Release	Month	Report	Estimate	Estimate	Actual
13-Jul	Consumer Price Index	June	1.0%	0.8%	1.1%	NA
	CPI ex-Food & Energy	June	0.6%	0.5%	0.6%	NA
14-Jul	PPI Final Demand	June	0.8%	0.7%	0.8%	NA
	PPI ex-Food & Energy	June	0.5%	0.4%	0.5%	NA
15-Jul	Retail Sales	June	-0.3%	0.9%	0.9%	NA
	Retail Sales; ex-autos	June	0.5%	0.5%	0.5%	NA
	Business Inventories	May	1.2%	0.9%	1.1%	NA
	Import Price Index	June	0.6%	0.4%	0.7%	NA
	Industrial Production	June	0.1%	0.1%	0.0%	NA
	Capacity Utilization	June	80.8%	79.5%	79.2%	NA
	U. of Michigan Sentiment	July	50.0	50.5	50.1	NA

Next Week's Releases

			Previous	Argus	Street	
Date	Release	Month	Report	Estimate	Estimate	Actual
26-Jul	New Home Sales	June	696 K	NA	NA	NA
	Consumer Confidence	July	98.7	NA	NA	NA
27-Jul	Durable Goods Orders	June	0.8%	NA	NA	NA
28-Jul	Real GDP	2Q	-1.6%	NA	NA	NA
	GDP Price Index	2Q	8.2%	NA	NA	NA
29-Jul	Personal Income	June	0.5%	NA	NA	NA
	Personal Spending	June	0.2%	NA	NA	NA

This information is not meant as a guide to investing, or as a source of specific investment recommendations, and Montecito Bank & Trust make no implied or express recommendations concerning the manner in which any client's accounts should or would be handled, as appropriate investment decisions depend upon the client's investment objectives. The information is general in nature and is not intended to be, and should not be construed as, legal or tax advice. In addition, the information is subject to change and, although based upon information that Montecito Bank & Trust consider reliable, is not guaranteed as to accuracy or completeness. Montecito Bank & Trust make no warranties with regard to the information or results obtained by its use and disclaims any liability arising out of your use of, or reliance on, the information. Argus Research Co. (ARC) is an independent investment research provider whose parent company, Argus Investors' Counsel, Inc. (AIC), is registered with the U.S. Securities and Exchange Commission. Argus Investors' Counsel is a subsidiary of The Argus Research Group, Inc. Neither The Argus Research Group nor any affiliate is a member of the FINRA or the SIPC. Argus Research is not a registered broker dealer and does not have investment banking operations. The Argus trademark, service mark and logo are the intellectual property of The Argus Research Group, Inc. The information contained in this research report is produced and copyrighted by Argus Research Co., and any unauthorized use, duplication, redistribution or disclosure is prohibited by law and can result in prosecution. This report is not an offer to sell or a solicitation of an offer to buy any security. Argus may issue or may have issued other reports that are inconsistent with or may reach different conclusions than those represented in this report, and all opinions are reflective of judgments made on the original date of publication. Argus shall accept no liability for any loss arising from the use of this report, nor shall Argus treat all recipients of this report as customers simply by virtue of their receipt of this material. Investments involve risk and an investor may incur either profits or losses. Past performance should not be taken as an indication or guarantee of future performance. Argus Investors' Counsel (AIC), a portfolio management business based in Stamford, Connecticut, is a customer of Argus Research Co. (ARC), based in New York. Argus Investors' Counsel pays Argus Research Co. for research used in the management of the AIC core equity strategy and model portfolio and UIT products, and has the same access to Argus Research Co. reports as other customers. However, clients and prospective clients should note that Argus Investors' Counsel and Argus Research Co., as units of The Argus Research Group, have certain employees in common, including those with both research and portfolio management responsibilities, and that Argus Research Co. employees participate in the management and marketing of the AIC core equity strategy and UIT and model portfolio products.